





NAS 2017

NATIONAL ACHIEVEMENT SURVEY

Class: 3, 5 and 8

TELANGANA State Learning Report



The National Achievement Survey (NAS) was conducted throughout the country on November 13, 2017 for Classes 3, 5 and 8 in government and government aided schools. The survey tools used multiple test booklets with 45 questions in Classes III and V and 60 questions in Class VIII in Mathematics, Language, Sciences and Social Sciences. The competency based test questions developed, reflected the Learning Outcomes developed by the NCERT which were recently incorporated in the RTE Act by the Government of India. Along with the test items, questionnaires pertaining to students, teachers and schools were also used.

The learning levels of 2.2 million students from 1,10,000 schools across 701 districts in all 36 States/UTs were assessed. The findings of the survey, will help guide education policy, planning and implementation at national, state, district and classroom levels for improving learning levels of children and bringing about qualitative improvements.



EDUCATIONAL SURVEY DIVISION

राष्ट्रीय शैक्षिक अनुसंधान और प्रशिक्षण परिषद् National Council of Educational Research and Training Sri Aurobindo Marg, New Delhi - 110016



HIGHLIGHTS

In Class 3, on an average, the correct responses to the subjects were as follows:



67% 68%

In Class 5, on an average, the correct responses to the subjects were as follows:







In Class 8, on an average, the correct responses to the subjects were as follows:



(+ - 37% Mathematics

38%

40%



89%

Children could understand what the teacher says in the classroom.



of the school buildings need significant repair.

Highest Performing Learning Outcomes

- **E305:** Describes need of food for people of different age groups, animals/birds, availability of food and water and use of water at home and surroundings (72)
- E314: voices opinion on good/bad touch, stereo-types for tasks/play/food in family w.r.t gender, misuse/wastage of food and water in family and school (76)
- M302: compares numbers up to 999 based
- M319: Records data using tally marks, represents pictorially and draws conclusions (81)
- M309: identifies and makes 2D-shapes by paper folding, paper cutting on the dot grid, using straight lines etc (83)

Lowest Performing Learning Outcomes

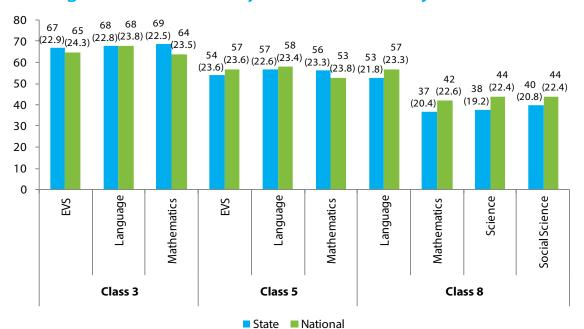
- **SST610:** locates important historical sites, places on an outline map of India (22)
- **SCI704:** Conducts simple investigation to seek answers to queries (23)
- M710: solves problems related to conversion of percentage to fraction and decimal and vice versa (26)
- **SST823:** Applies the knowledge of the Fundamental Rights to find out about their violation, protection and promotion in a given situation (27)
- **M812:** Verifies properties of parallelogram and establishes the relationship between them through reasoning (29)

Participation

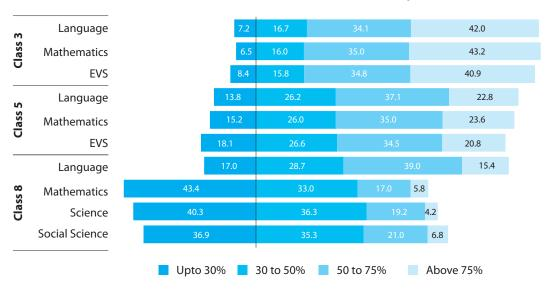
Telangana - 31 Districts



Average Achievement by Classes and Subjects



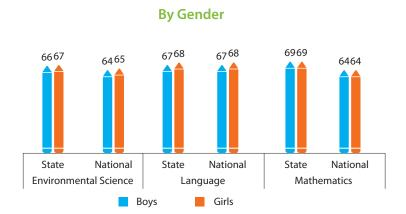
Distribution of Students Achievement by Classes and Subjects

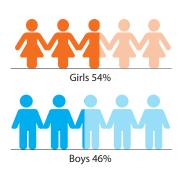


E.g. In Class 3 language, percentage of students achieving upto 30% is 7.2, between 30%-50% is 16.7, between 50%-75% is 34.1 and above 75% is 42.0.

Class 3 State Results by Student Groups

PERFORMANCE PARTICIPATION



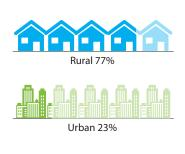


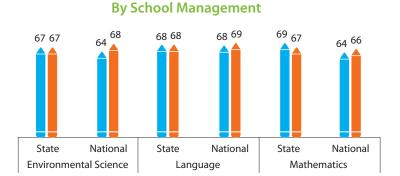
By School Location 6867 6969 6668 6868 6565 6464 National State State National State National **Environmental Science** Language Mathematics

Urban

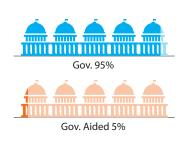
Rural

Gov.

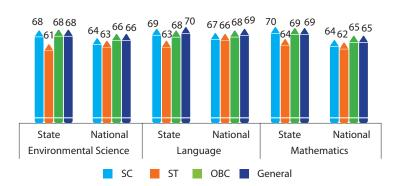




Gov. Aided



By Social Groups

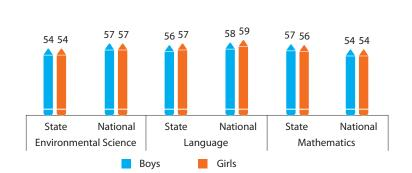


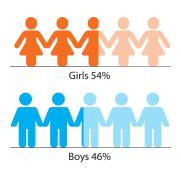


Class 5 State Results by Student Groups

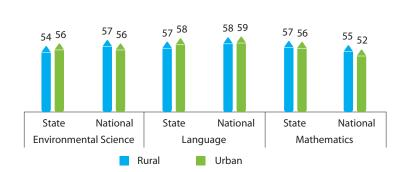
PERFORMANCE PARTICIPATION

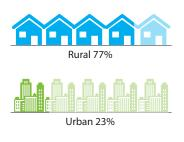
By Gender



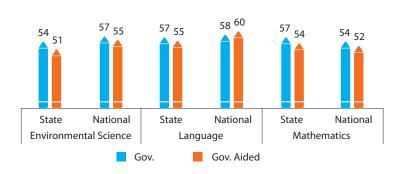


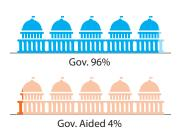
By School Location



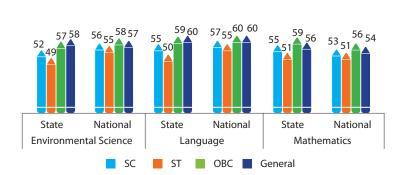


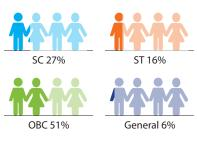
By School Management





By Social Groups

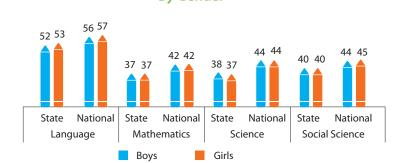


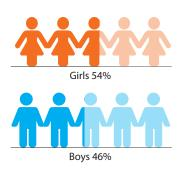


Class 8 State Results by Student Groups

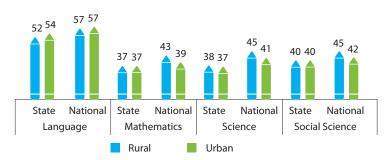
PERFORMANCE PARTICIPATION

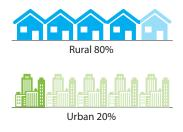
By Gender



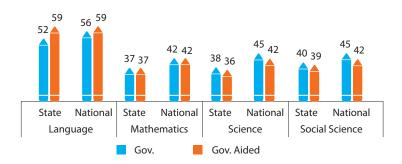


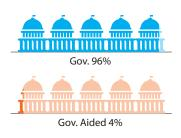
By School Location



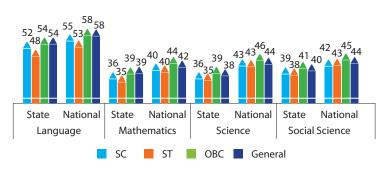


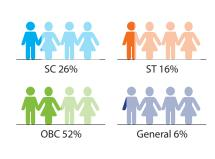
By School Management





By Social Groups





What children say about schools?



95% children in Class 3,96% in Class 5 and Class 8 like to come to school.



31% students in Class 3, 28% in Class 5 and 35% students in Class 8 find it difficult to travel to school.

85% children in Class 3, **88%** in Class 5 and **89%** children in Class 8 could understand what the teachers say in the classroom.



For 67% students in Class 3, 65% in Class 5 and 57% students in Class 8, the language used at home and by the teachers is the same.



86% students in Class 3, **87%** in Class 5 and **82%** students in Class 8 go out and play during the games period.

What teachers responded?



2 57% teachers in Class 3,



61% in Class 5 and



90% in Class 8 are teaching the same subjects they have pursued during their higher studies.



72% Teachers in the state fully understand the curricular goals.



19%

Teachers responded that there is lack of adequate toilet facilities.



21%

Teachers responded that there is lack of drinking water facilities.



26%

Teachers responded that the school buildings needs significant repair.



10%

Teachers responded that there is lack of electricity.



24%

Teachers in the state opined that they are overloaded with work.



62%

Teachers in the state are highly satisfied with their job.



86%

Teachers in the state have adequate instructional material and supplies.



83%

Teachers in the state have adequate work space.

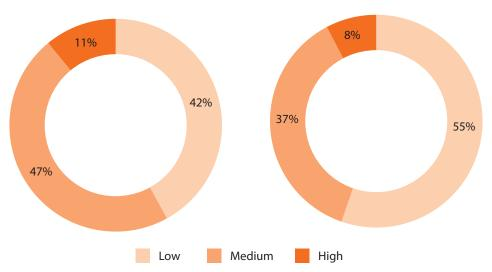
How do teachers assess children in the classroom?

	Never (in %)	For some lessons (in %)	Almost every lesson (in %)
Oral Tests	4	17	79
Written Tests	1	30	69
Multiple choice type	3	31	67
Observation	1	16	83
Home assignments	2	18	80
Student self assessment	4	34	62
Project work	2	54	44
Peer assessment	7	56	37
Portfolio	18	55	28

What teachers say about parent's involvement?

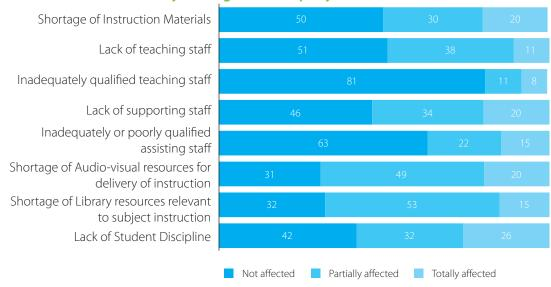
Parental support for students' Achievement

Parental involvement in school activities



What the head teacher responded?

School activities affected by shortage or inadequacy



E.g. 50% of the head teacher responded that the school activities were not affected by the shortage of instructional materials.

Average Performance of the District

Class 3

Class 5

Class 8

District Name	District Mean
Siddipet	76
Wanaparthy	74
Khammam	74
Jangaon	74
Mancherial	73
Rangareddy	73
Warangal urban	73
Hyderabad	72
Sangareddy	71
Medchal- malkajgiri	71
Nalgonda	71
Nirmal	71
Rajanna	70
Vikarabad	69
Nizamabad	67
Kamareddy	67
Mahabubabad	66
Bhadradr	66
Jagtial	65
Suryapet	65
Mahabubnagar	65
Jayashankar	65
Karimnagar	64
Peddapalli	63
Medak	63
Yadadri	63
Jogulamba	63
Warangal rural	62
Nagarkurnool	62
Komaram bheem	59
Adilabad	50

District Name	District Mean
Medchal- malkajgiri	65
Mancherial	65
Jangaon	63
Khammam	63
Sangareddy	62
Hyderabad	61
Siddipet	61
Rangareddy	60
Wanaparthy	58
Nizamabad	58
Mahabubnagar	57
Rajanna	57
Warangal urban	57
Peddapalli	56
Karimnagar	56
Vikarabad	56
Suryapet	56
Nagarkurnool	54
Nalgonda	54
Bhadradr	53
Nirmal	53
Jagtial	53
Warangal rural	52
Kamareddy	52
Jogulamba	51
Jayashankar	51
Mahabubabad	50
Yadadri	50
Medak	50
Komaram bheem	49
Adilabad	41

District Name	District Mean
Siddipet	49
Sangareddy	47
Nizamabad	46
Mancherial	45
Khammam	45
Rangareddy	44
Nirmal	44
Kamareddy	44
Hyderabad	44
Warangal urban	44
Jangaon	42
Peddapalli	42
Jogulamba	42
Wanaparthy	42
Karimnagar	42
Mahabubnagar	41
Medchal- malkajgiri	41
Rajanna	41
Komaram bheem	41
Nagarkurnool	41
Jagtial	40
Vikarabad	40
Nalgonda	39
Warangal rural	39
Medak	39
Bhadradri	39
Suryapet	39
Yadadri	39
Jayashankar	38
Mahabubabad	37
Adilabad	35

Performance of the State in Learning Outcomes (LOs)

Annex - I

LO Code	Learning Outcome Class 3	Average Performance (in Percent)		
	EVS			
E302	Identifies simple features (e.g. movement, at places found/ kept, eating habits, sounds) of animals and birds in the immediate surroundings	53		
E303	Identifies relationships with and among family members	54		
E304	Identifies objects, signs (vessels, stoves, transport, means of communication, transport, signboards etc.), places (types of houses/shelters, bus stand, petrol pump etc.) activities (works people do, cooking pro-cesses, etc.) at home/school/neighbourhood	68		
E305	Describes need of food for people of different age groups, animals/birds, availability of food and water and use of water at home and surroundings	72		
E307	Groups objects, birds, animals, features, activities according to differences/similarities using different senses. (e.g. appearance/place of living/ food/ movement/ likes-dislikes/ any other features)	70		
E309	Identifies directions, location of objects/places in simple maps using signs/symbols/verbally	60		
E310	Guesses properties, estimates quantities of materials/ activities in daily life and verifies using symbols/non-standard units	67		
E311	Records observations, experiences, information on objects/ activities/places visited in different ways and predicts patterns etc	62		
E313	Observes rules in games (local, indoor, outdoor)	39		
E314	Voices opinion on good/bad touch, stereotypes for tasks/ play/food in family w.r.t gender, misuse/wastage of food and water in family and school	76		
	Language			
L304	Reads small texts with comprehension i.e., identifies main ideas, details, sequence and draws conclusions	68		
L312	Reads printed scripts on the classroom walls: poems, posters, charts etc	68		
	Mathematics			
M301	Reads and writes numbers up to 999 using place value	68		
M302	Compares numbers up to 999 based on their place values	80		

LO Code	Learning Outcome Class 3	Average Performance (in Percent)
M303	Solves simple daily life problems using addition and subtraction of three digit numbers with and without regrouping	66
M304	Constructs and uses the multiplication facts (up till 10) in daily life situations	69
M305	Analyses and applies an appropriate number operation in the situation/ context	64
M306	Explains the meaning of division facts by equal grouping/ sharing and finds it by repeated subtraction	69
M309	Identifies and makes 2D-shapes by paper folding, paper cutting on the dot grid, using straight lines etc	83
M311	Fills a given region leaving no gaps using a tile of a given shape	50
M312	Estimates and measures length and distance using standard units like centimetres or metres & identifies relationships	39
M317	Reads the time correctly to the hour using a clock/watch	72
M318	Extends patterns in simple shapes and numbers	64
M319	Records data using tally marks, represents pictorially and draws conclusions	81

LO Code	Learning Outcome Class 5	Average	
		Performance	
		(in Percent)	
EVS			
E403	Identifies relationship with and among family members in extended family	60	
E410	Records observations/experiences/information for objects, activities, phenomena, places visited in different ways and predicts patterns and activities/ phenomena	65	
E501	Explains the super senses and unusual features (sight, smell, hear, sleep, sound, etc.) of animals and their responses to light, sound, food etc	43	
E503	Describes the interdependence among animals, plants and humans	49	
E504	Explains the role and functions of different institutions in daily life (Bank, Panchayat, cooperatives, police station, etc.)	65	
E505	Establishes linkages among terrain, climate, resources (food, water, shelter, livelihood) and cultural life. (e.g. life in distant/difficult areas like hot/cold deserts)	33	
E506	Groups objects, materials, activities for features/properties such as shape, taste, colour, texture, sound, traits etc.	37	
E507	Traces the changes in practices, customs, techniques of past and present through coins, paintings, monuments, museum etc. and interacting with elders	57	
E508	Guesses (properties, conditions of phenomena), estimates spatial quantities (distance, area, volume, weight etc.) and time in simple standard units and verifies using simple tools/set ups	49	
E509	Records observations/experiences/information in an organized manner (e.g. in tables/ sketches/ bar graphs/ pie charts) and predicts patterns in activities/phenomena to establish relation between cause and effect	54	
E510	Identifies signs, directions, location of different objects/ landmarks of a locality /place visited in maps and predicts directions w.r.t. positions at different places for a location	59	
E512	Voices opinions on issues observed/experienced and relates practices /happenings to larger issues of society	52	
E513	Suggests ways for hygiene, health, managing waste, disaster/ emergency situations and protecting/saving resources	62	
Language			
L504	Reads and comprehends independently storybooks, news items/ headlines, advertisements etc	56	
L508	Reads text with comprehension, locates details and sequence of events	57	

LO Code	Learning Outcome Class 5	Average Performance (in Percent)
M401	Applies operations of numbers in daily life situations	54
M412	Explores the area and perimeter of simple geometrical shapes (triangle, rectangle, square) in terms of given shape as a unit	49
M418	Calculates time intervals/duration of familiar daily life events by using forward or backward counting/addition and subtraction	65
M421	Represent the collected information in tables and bar graphs and draws inferences from these	69
M501	Reads and writes numbers bigger than 1000 being used in her/his surroundings	65
M504	Estimates sum, difference, product and quotient of numbers and verifies the same using different strate-gies like using standard algorithms or breaking a number and then using operation	54
M505	Finds the number corresponding to part of a collection	58
M506	Identifies and forms equivalent fractions of a given fraction	52
M508	Converts fractions into decimals and vice versa	60
M509	Classifies angles into right angle, acute angle, obtuse angle and represents the same by drawing and tracing	55
M512	Relates different commonly used larger and smaller units of length, weight and volume and converts larger units to smaller units and vice versa	59
M513	Estimates the volume of a solid body in known units	45
M514	Applies the four fundamental arithmetic operations in solving problems involving money, length, mass, capacity and time intervals	52
M515	Identifies the pattern in triangular number and square number	51
M516	Collects data related to various daily life situations, represents it in tabular form and as bar graphs and interprets it	60

LO Code	Learning Outcome Class 8	Average Performance (in Percent)
	Language	
L813	Read textual/non-textual materials with comprehension and identifies the details, characters, main idea and sequence of ideas and events while reading	53
	Mathematics	
M601	Solves problems involving large numbers by applying appropriate operations	36
M606	Solves problems on daily life situations involving addition and subtraction of fractions / decimals	34
M620	Finds out the perimeter and area of rectangular objects in the surroundings like floor of the class room, surfaces of a chalk box etc	35
M621	Arranges given/collected information in the form of table, pictograph and bar graph and interprets them	36
M702	Interprets the division and multiplication of fractions	36
M705	Solves problems related to daily life situations involving rational numbers	41
M706	Uses exponential form of numbers to simplify problems involving multiplication and division of large numbers	33
M707	Adds/subtracts algebraic expressions	39
M710	Solves problems related to conversion of percentage to fraction and decimal and vice versa	26
M717	Finds out approximate area of closed shapes by using unit square grid/ graph sheet	32
M719	Finds various representative values for simple data from her/his daily life contexts like mean, median and mode	49
M721	Interprets data using bar graph such as consumption of electricity is more in winters than summer	48
M801	Generalises properties of addition, subtraction, multiplication and division of rational numbers through patterns	30
M802	Finds rational numbers between two given rational numbers	37
M803	Proves divisibility rules of 2, 3,4, 5, 6, 9 and 11	44
M804	Finds squares, cubes, square roots and cube roots of numbers using different methods	37
M808	Use various algebraic identities in solving problems of daily life	50
M812	Verifies properties of parallelogram and establishes the relationship between them through reasoning	29
M818	Finds surface area and volume of cuboidal and cylindrical object	31
M819	Draws and interprets bar charts and pie charts	37

LO Code	Learning Outcome Class 8	Average Performance (in Percent)
	Science	
SCI703	Classifies materials and organisms based on properties/ characteristics	37
SCI704	Conducts simple investigation to seek answers to queries	23
SCI705	Relates processes and phenomenon with causes	47
SCI708	Measures and calculates e.g., temperature; pulse rate; speed of moving objects; time period of a simple pendulum, etc	35
SCI710	Plots and interprets graphs	34
SCI711	Constructs models using materials from surroundings and explains their working	31
SCI801	Differentiates materials, organism and processes	34
SCI804	Relates processes and phenomenon with causes	44
SCI805	Explains processes and phenomenon	36
SCI807	Measures angles of incidence and reflection, etc	33
SCI811	Applies learning of scientific concepts in day-to-day life	42
SCI813	Makes efforts to protect environment	55
	Social Science	
SST605	Identifies latitudes and longitudes, e.g., poles, equator, tropics, States/UTs of India and other neigh-bouring countries on globe and the world map	56
SST610	Locates important historical sites, places on an outline map of India	22
SST625	Describes the functioning of rural and urban local government bodies in sectors like health and education	31
SST703	Explains preventive actions to be undertaken in the event of disasters	38
SST704	Describes formation of landforms due to various factors	44
SST722	Explains the significance of equality in democracy	36
SST726	Describes the process of election to the legislative assembly	53
SST731	Explains the functioning of media with appropriate examples from newspapers	44
SST733	Differentiates between different kinds of markets	49
SST734	Traces how goods travel through various market places	45
SST802	Describes major crops, types of farming and agricultural practices in her/his own area/state	56
SST805	Locates distribution of important minerals e.g. coal and mineral oil on the world map	38
SST807	Justifies judicious use of natural resources	43
SST809	Draws interrelationship between types of farming and development in different regions of the world	35

LO Code	Learning Outcome Class 8	Average Performance (in Percent)
SST810	Distinguishes the modern period from the medieval and the ancient periods through the use of sources	39
SST815	Explains the origin, nature and spread of the revolt of 1857 and the lessons learned from it	34
SST816	Analyses the decline of pre-existing urban centers and handicraft industries and the development of new urban centers and industries in India during the colonial period	32
SST818	Analyses the issues related to caste, women, widow remarriage, child marriage, social reforms and the laws and policies of colonial administration towards these issues	30
SST823	Applies the knowledge of the Fundamental Rights to find out about their violation, protection and pro-motion in a given situation	27
SST827	Describes the process of making a law. (e.g. Domestic Violence Act, RTI Act, RTE Act)	35
SST831	Identifies the role of Government in providing public facilities such as water, sanitation, road, electricity etc., and recognizes their availability	34
SST833	Draws bar diagram to show population of different countries/ India/states	58

Core Team

MHRD

Ms. Rina Ray, Secretary, School Education and Literacy (SE&L)

Shri Anil Swarup, Former Secretary, School Education & Literacy, SE&L, (till 30th June 2018)

Ms. Anita Karwal, Chairperson, CBSE and Chairperson, NCTE

Shri. Maneesh Garg, Joint Secretary, School Education and Literacy (SE&L)

Shri. Girish Chandrashekhar Hosur, Director, School Education and Literacy (SE&L)

Ms. R. Savithri, DDG, Statistics

NCERT

Prof. Hrushikesh Senapaty, Director, NCERT

Prof. Indrani Bhaduri, Head, ESD and National Coordinator NAS

Prof. Sridhar Srivastava, Professor, ESD

Prof. Veer Pal Singh, Professor, ESD

Prof. A.D. Tewari, Professor, ESD

Dr. Pratima Kumari, Associate Professor

Dr. Sukhvinder, Assistant Professor

Dr. Vishal D. Pajankar, Assistant Professor

Dr. Satya Bhushan, Assistant Professor

Dr. Gulfam, Assistant Professor

Shri N.L. Srinivas, Sr. System Analyst

Md. Arif Sadiq, Programmer

Shri Vishwa Bandhu, Programmer

UN ORGANIZATION / EXTERNAL

Dr. Rudra Sahoo, Education Specialist, UNICEF

STATE FUNCTIONARIES

State Directorate of Education, SCERTs, SIEs, DIETs, Schools



Examinations

An examination is a formal test of an individual student's knowledge or proficiency in a subject on the curriculum. The results of examinations apply to individual students, enabling them to progress through school or apply for further education or employment. Taken together, examination results provide an overall snapshot of students' performance at the end of a year of a course of learning at school. Examination results do not indicate the reasons behind high or low achievement of students.

Achievement Surveys

Achievement Surveys provide a measure of learning across a representative sample of students. They allow classification of students at a specific grade level by their ability (what students know and can do) in different subjects on the curriculum. National Achievement Surveys provide a "Health Check" to the education system by analyzing achievement based on a range of background factors (School, home, teachers). They potentially enable policy makers and practitioners to address the challenges to enhance student learning.